


**Build-Out Design Photos** 

We invite you to take a look at some of our previous build-out designs. Our designs are done through the eyes of a guest and what they will experience, how to prepare a church for the next 100 people, ways to maximize connecting space, how to amplify the ministry potential of a facility for today and tomorrow, and ideas to create fun and vibrant children's areas that kids are excited to be a part of.

We have included extensive photos of a before and after redesign we did on a church in Maryland. They are a stunning example of all that can be done to create a whole new atmosphere that guests, members, and staff love to call their church home. The pastor has reported new relationships being made, connections being forged, and staff excitement having improved.


There are photo samples of some of our redesigns on various areas where critical ministry takes place.

# Lobby Area/Pastor's Office Before Photos



### Lobby/Connecting Area After Photos

Walls and offices were removed to create an open area where people can gather. A sleek concrete flooring with epoxy finish was installed for durability, low maintenance, and aesthetics.





The pastor's office was removed to create a large, warm, and inviting atmosphere for connection and relationship building. It is also used frequently for meetings and gatherings.






### Lobby Area/Children's Check-in Area After Photos



A storage room was removed to create an expansive and highly visible children's check-in area. Seating was added for parents to relax and have conversation.


Behind the check-in wall, the size of the existing nursery was increased and it was tastefully updated for a fresh, modern look.

### Office Area Before Photos



Offices were cramped and disjointed. There was limited space to work effectively as a team.





#### Office Area After Photos




Offices were relocated to one central area. Having individual offices branched off a conjoined space allows for increased collaboration and communication.



A small kitchenette and storage area is adjacent to the collaborative office area. Staff members have supplies and snacks close at hand.

## Children's Area Examples

Children's areas should be vibrant and playful! We encourage and assist churches in finding creative ways to make the kids area a fun and exciting place to be!



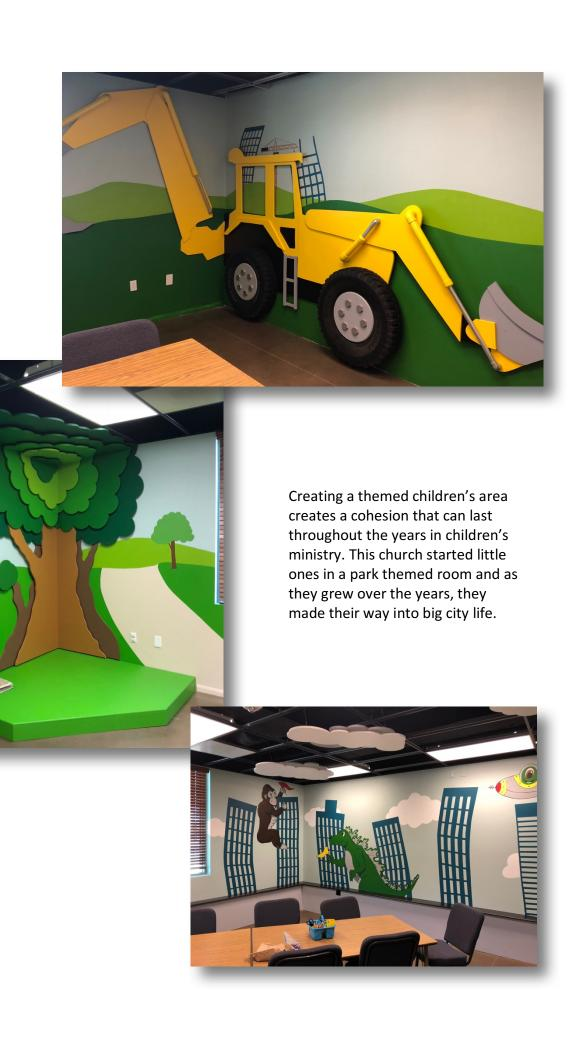










Incorporating three-dimensional wall art makes areas engaging for kids and adults alike!












# **Collaborative Office Spaces**

Stylish, open office areas keep communication, creativity, productivity, and team dynamics at a high level.



### **Sanctuary Spaces**

A main priority for many churches is to freshen up and modernize their sanctuary with a redesign. Oftentimes these must be done on tight budgets. We work with churches to create exciting new worship areas that are inspiring and aesthetically pleasing.



